

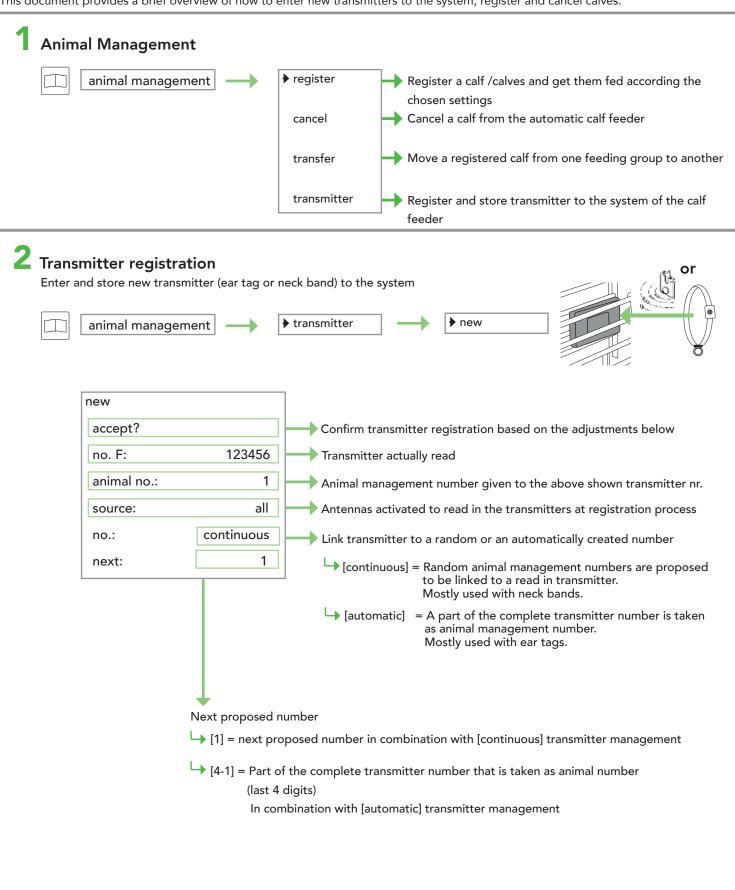
# QUICK START GUIDE



### Automatic calf feeder

#### 1.8 Animal management

This document provides a brief overview of how to enter new transmitters to the system, register and cancel calves.



## QUICK START GUIDE



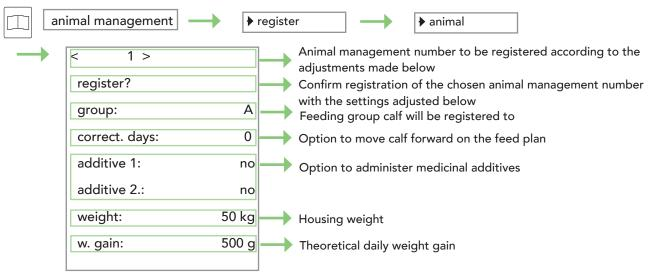
Automatic calf feeder - 1.8. animal management

### **Animal registration**



#### 3.1 manual registration

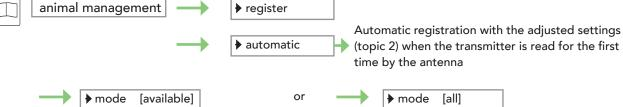
Chose if single or only few animals have to be registered



#### 3.2 automatic registration



Chose if a bigger group of calves has to be registered at the same time with identical settings.



Use with neck bands after they have been registered to the feeder! Only known (registered) transmitter

Use when life ear tags are in use!

Use for life ear tags in combination with setting explained in no. 2! All transmitters (known or unknown to the feeder)

